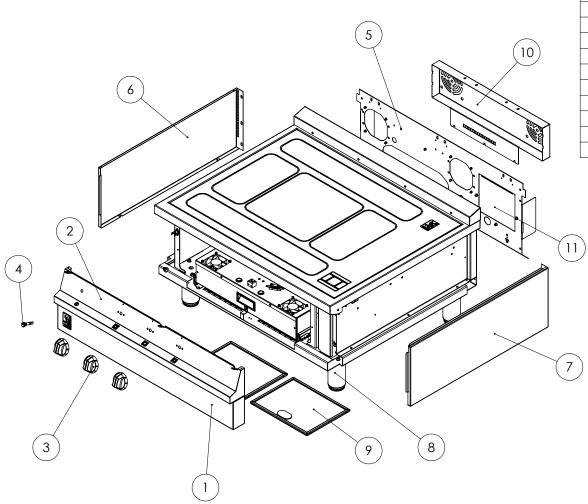


### E3907i - SPARES - FITMENTS & CONTROLS



ITEM	DESCRIPTION	SPARES NO.
1	LOWER FACIA	734060022
2	CONTROL PANEL	734050000
3	CONTROL KNOB	734050001
4	MAINS PILOT LIGHT (RED)	730962010
5	OUTER BACK PANEL	734050004
6	LH OUTER SIDE	734070010
7	RH OUTER SIDE	734070009
8	ADJUSTABLE FEET (SET OF 4)	535000012
9	AIR FILTER	734250004
10	REAR FAN COVER	734050005
11	TERMINAL COVER PLATE	734050029

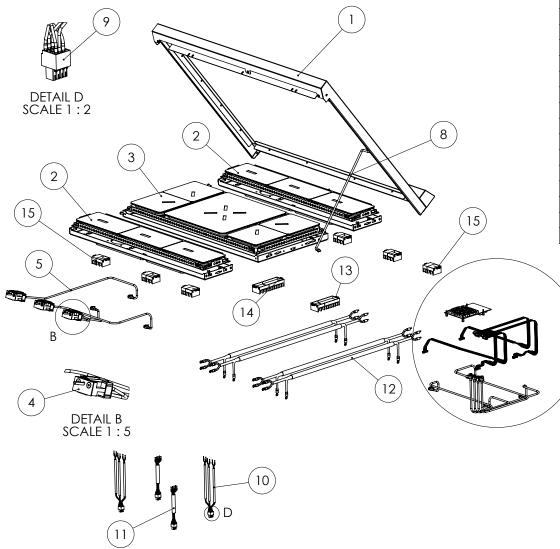
# DOMINATORPLUS

### Drawing No: AD57941 Issue A

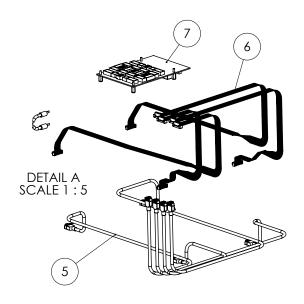


### E3907i - SPARES - HOB FITMENTS

А



ITEM	DESCRIPTION	SPARES NO.
1	INDUCTION HOB ASSY	734050006
2	INDUCTION HEATER + CARRIER (FRONT/REAR)	734050007
3	INDUCTION HEATER + CARRIER (CTR+LH+RH)	734050008
4	KNOB CODING SWITCH	734050009
5	DISPLAY CABLE RJ45-RJ45	734050012
6	DISPLAY CABLE 14 POLE RIBBON CABLE	734050013
7	LED DIGITAL DISPLAY BOARD C/W SPACERS+NUTS	734050014
8	hob stay rod	733990012
9	<b>GENERATOR SENSOR BLOCK 8 WAY</b>	734050015
10	SENSOR CABLE HARNESS 3 WAY	734050016
11	SENSOR CABLE HARNESS 4 WAY	734050017
12	COIL POWER CABLE HARNESS	734050018
13	TERMINAL BLOCK 2X40A + 8X10A WITH LUGS	734050019
14	TERMINAL BLOCK 3X40A + 8X10A WITH LUGS	734050020
15	TERMINAL BLOCK 2X40A + 2X10A WITH LUGS	734050021

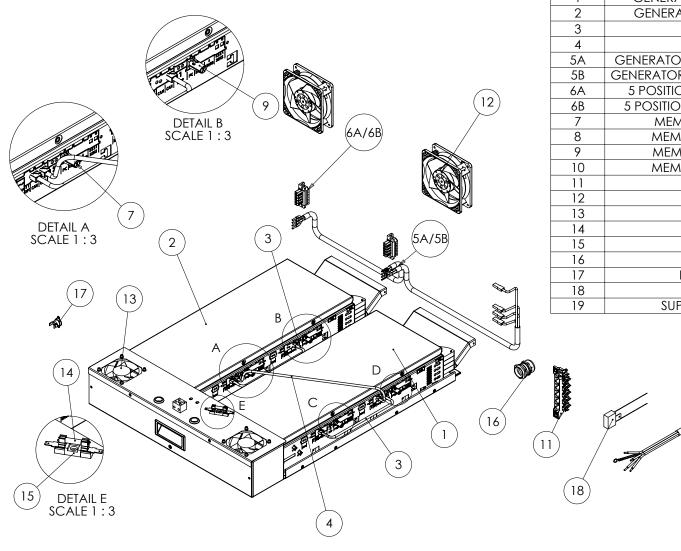


## DOMINATORPLUS

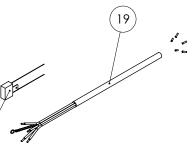
## Drawing No: AD57942 Issue A

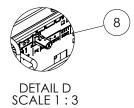


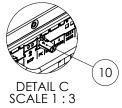
### E3907i - SPARES - ELECTRICS



ITEM	DESCRIPTION	SPARES NO.
1	GENERATOR C/W MEMORY STICKS FOR "A" SETUP	734050022
2	GENERATOR C/W MEMORY STICKS FOR "B" SETUP	734050023
3	CAN / HARNESS CABLE SHORT	734050024
4	Can / Harness Cable Long	734050025
5A	GENERATOR POWER CABLE HARNESSES PRE APRIL 2023	734050026
5B	GENERATOR POWER CABLE HARNESSES POST APRIL 2023	734050036
6A	5 POSITION TERMINAL BLOCK PLUG PRE APRIL 2023	734050027
6B	5 POSITION TERMINAL BLOCK PLUG POST APRIL 2023	734050028
7	MEMORY STICK FOR GEN B MARKED "ID 1"	734050030
8	MEMORY STICK FOR GEN A MARKED "ID 2"	734050031
9	MEMORY STICK FOR GEN B MARKED "ID 3"	734050032
10	MEMORY STICK FOR GEN A MARKED "ID 4"	734050033
11	MAINS TERMINAL (6 WAY)	731000006
12	REAR COOLING FAN	735400360
13	FRONT COOLING FAN	534500190
14	FUSE	734050038
15	FUSE HOLDER	734310510
16	CABLE GLAND AND NUT	734050034
17	HOB COOLING FAN THERMOSTAT	733990011
18	CAPACITOR CABLE ASSY	734050035
19	SUPPLY CORD 3M LONG WITHOUT PLUG	734050037







## DOMINATORPLUS

### Drawing No: AD57975 Issue B